

# COLOR



## CONTENT

About DOORS & SYSTEMS Our advantages Caring for the environment Painted doors COLOR Top colors Model range «DREAM COLOR» Model range «INCANTO COLOR» Model range «INSERTI COLOR» Model range «LINEA» Model range «FUSION» Model range «COUNTRY COLOR» Model range «MIRA COLOR» Model range «ARIA COLOR» Model range «ESTETICA COLOR» Model range «STYLE COLOR» Model range «PRIMA COLOR» Model range «MADERA COLOR» Veneered doors WOOD Top veneers Model range «DREAM WOOD» Model range «INSERTI WOOD» Model range «INCANTO WOOD» Model range «INVERSE» Model range «SOFT» Model range «UNICA» Model range «ESTETICA WOOD» Model range «ARIA WOOD» Model range «COUNTRY WOOD» Model range «MIRA WOOD» Model range «STYLE WOOD» Model range «PRIMA WOOD» Model range «MADERA WOOD» Wall panels Sliding systems types Rotary and folding systems

3





## **DOORS & SYSTEMS**

The company's products like concealed, sliding doors and AluDoors partitions, interior doors in the New Classic style, inspection doors of the concealed installation and entry Security Doors are already widely present on the market.

Every company's brand represents its unique area, demonstrating the perfect combination of the modern technologies, design solutions and an impeccable quality.



HOSET works in the top segment of the market and its products are rightfully honoured to have the highest quality mark.



## **OUR ADVANTAGES**





#### Warranty

3 year warranty is applied for all items.



#### Wide range

4

7

A wide assortment comprises more than 50 models.



#### **Certified products**

5

Products of the company are certified according to the intarnatinal standard ISO 9001.



#### **Exclusive varnishes and paints**

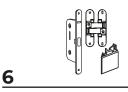
We use exclusive varnishes and paints by AkzoNobel company.



#### **Ecological materials**

3

Eco-friendly materials are used for the door production.



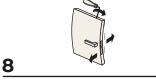
#### **Complete set**

Doors come with Anselmi (Italy) adjustable concealed hinges, AGB (Italy)magnetic lock mechanism, Q-Ion door seal (Great Britain).



#### **Non-standard accessories**

The set of non-standard accessories offered by a producer includes a drop seal, hinges equipped with door closers, an electric bolt lock, etc.



#### Invisible door straightener

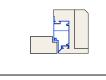
All wooden door leaves are equipped with the straightener, which provides control and regulation of the door leaf geometr y.



#### **Design products**

11

We produce wall panels, boiserie panels and sliding systems in combination with the interior doors from the «New Classic» collection.



#### «Invisible» system

9

12

There is a possibility to produce the doors from the collection «New Classic» on the concealed aluminium jamb.



#### **Increased noise insulation**

Modern soundproofing materials provide maximum comfort and coziness in every home.



## ]

### 10

#### Aluminum door leaf frame

Modern design requires modern solutions. The aluminum frame of the curtain provides maximum practicality and adds exclusivity to every interior.





A careful development means the production in compliance with the rules of environmental and natural resources protection according to the socio-economic policy.

ET GROUP group of companies operates in accordance with the European standards UNI EN ISO 9001 for quality and UNI ENISO 14001 for the environmental protection, which demonstrates the voluntary desire of the company management to carry out its activities without harm to the environment.

The environmental policy is respected in compliance with certain production processes, as well as in the use of specialized raw materials such as selective wood, water-based paint, solvent content free adhesive.

All this together combined with the production facilities for cleaning, filtration and recycling makes the whole production process safe and environmentally friendly.







# Safe paints and varnishes



Waste from of production go to recycling



# Eco- friendly products

UP!



Formaldehyd e- free highquality MDF

7)





### **TOP COLORS**

BASE WHITE	SYGNAL WHITE RAL 9003
OYSTER WHITE	TELEGREY 4
RAL 1013	<b>RAL 7047</b>
BEIGE RED	GRAPHITE GREY
NCS S 4010-Y90R	<b>RAL 7024</b>





Supermatte 5 gloss



Semi-matte 20 gloss

9



Polishing 100 gloss









DREAM C 03

2






DREAM C 05

DREAM C 06

2























INCANTO C 06






INCANTO C 03

INCANTO C 04

**INCANTO C 05** 











LINEA 01











LINEA 06





LINEA 03

LINEA 04

14

LINEA 05





FUSION 01



FUSION 03











COUNTRY C 01




COUNTRY C 02



COUNTRY C 03









MIRA C 01



MIRA C 02



SATIN GLASS











ARIA C 03



ARIA C 05



ARIA C 06











ESTETICA C 02

ESTETICA C 03







ESTETICA C 06

















PRIMA C













MADERA C 02

23)





### **TOP VENEERS**



## **VARNISHING OPTIONS**


25)





Supermatte 5 gloss









DREAM W 02



DREAM W 03



DREAM W 04



DREAM W 05



DREAM W 06







TINTED OAK VENEER









INSERTI W 02



**INSERTI W 03** 





**INSERTI W 05** 



INSERTI W 06











INCANTO W 02

\*

INCANTO W 03

INCANTO W 04



**INCANTO W 05** 



**INCANTO W 06** 











**INVERSE 02** 



**INVERSE 03** 



.

**NVERSE 05** 



**INVERSE 06** 









SOFT 01



SOFT 02



SOFT 03



SOFT 04





SOFT 06







UNICA 01



UNICA 02



UNICA 03



UNICA 04



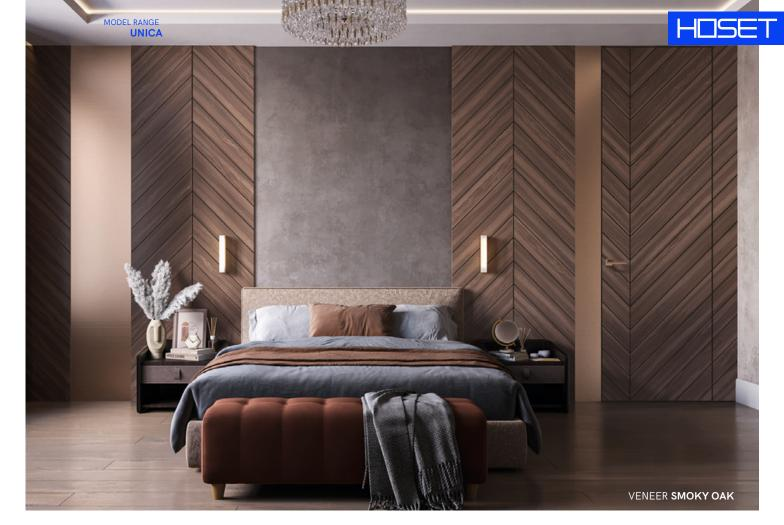
UNICA 05

4.

UNICA 06











UNICA F 02



UNICA F 03



UNICA F 04





UNICA F 06









-



ESTETICA W 06





ESTETICA W 04





ESTETICA W 03

34)



ESTETICA W 01

a













ARIA W 03



ARIA W 04





ARIA W 06







The edges of all ARIA models are made in the same direction as the veneer structure on the door leaf, which creates a sense of structural integrity.









COUNTRY W 01



COUNTRY W 02



COUNTRY W 03









MIRA W 03



SATIN GLASS






MIRA W 02

39)



MIRA W 01







STYLE W 02



STYLE W 03



40





PRIMA W

41)





MADERA W 01

42)







MADERA W 02

43)




# WALL PANELS

Love of nature and beauty guides all decisions, seeking a sustainable balance between people and care for our environment. In the production of wall panels, every design, material and process combines technological innovation to make an exceptional modern product with an emphasis on reliability and ease of installation.

To finish our wall panels, we use waterbased varnishes, natural oils and adhesives that are not harmful to health and the ecological system. Our constant efforts to select raw materials and suppliers and to optimize the use of natural resources are fueled by our desire to preserve and improve the environment for future generations.

The wall panels create a complete interior solution in combination with CONTEMPORARY or AluDoors concealed doors. Wall panels are the best solution for modern interiors.









# **SLIDING SYSTEMS TYPES**





#### SLIDING DOORS FOR CEILING MOUNTING

Sliding ceiling mounting systems are an excellent solution for interiors where you plan to integrate doors from floor to ceiling. In this system, the upper rail is built into the ceiling and is not visible from the outside, only the door leaf remains visible. All models except ARIA and ESTETICA can be made using the sliding system.

The door dimensions may be limited by the capabilities of the sliding system.



#### SLIDING DOORS FOR WALL MOUNTING

In this system, the upper rail is mounted directly to the wall and covered with a decorative cornice.

All models except ARIA and ESTETICA can be made using the sliding system.

The door dimensions may be limited by the capabilities of the sliding system.



# **SLIDING SYSTEMS TYPES**







This option of mounting the sliding system implies that the door moves inside the doorway and slides into a specially formed niche. All models except ARIA and ESTETICA can be made using the sliding system.

The door dimensions may be limited by the capabilities of the sliding system.



#### MAGIC SLIDING DOOR ON A CONCEALED TRACK

The Magic mechanism for sliding doors adds a kind of magical mystery to any interior, favorably concealing the doorway when the door is closed and adding an additional accent to the room when the door is open. Sliding doors with a concealed mechanism are the perfect way to ensure complete interior unity.

All models except ARIA and ESTETICA can be made using the sliding system.

The door dimensions may be limited by the capabilities of the sliding system.



# **ROTARY AND FOLDING SYSTEMS**







50

### **ROTARY DOORS**

Rotary doors are a nonstandard solution for saving space in the interior. Due to the unusual operation of the system, the doors work in both directions and can be opened in any direction in the direction of movement. At the same time, the door remains inside the opening in the open position, taking up a minimum of space. All models except ARIA and ESTETICA can be made using the rotary system. The door dimensions may be limited by the capabilities of the rotary system.

#### **FOLDING DOORS**

Ideal for dressing rooms, small rooms where the classic type of opening creates inconvenience. The pivoting sliding door can be easily folded and then rotated and fixed at a 90° angle to the wall. Door leaf can be divided in half, or 2/3 or 1/3.

All models except ARIA and ESTETICA can be made using the folding system. The door dimensions may be limited by the capabilities of the folding system.



